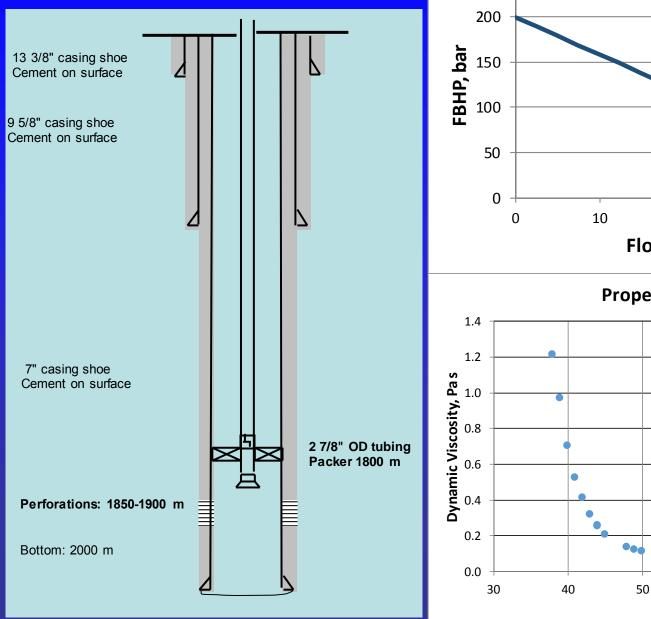
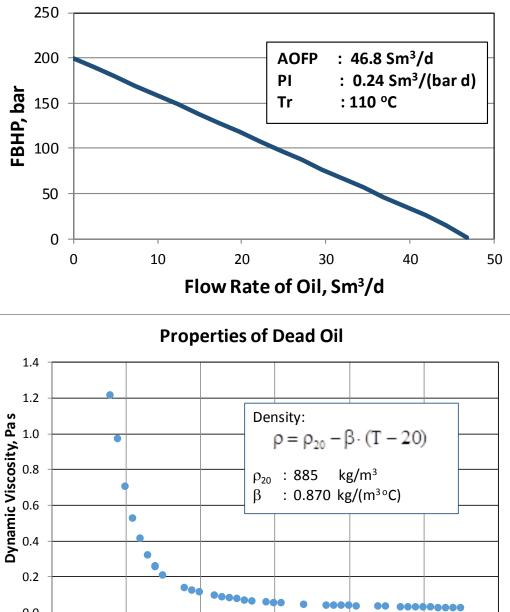
Low and volatile oil price environment. Technical responses in the Pannonian basin SPE HUN Workshop Garden Hotel, Szolnok, 17/11/2016

Production System Selection For High-Pour Point Crude Producing Well

ZoltánTurzó, PhD. University of Miskolci

Well Data





Temperature, °C

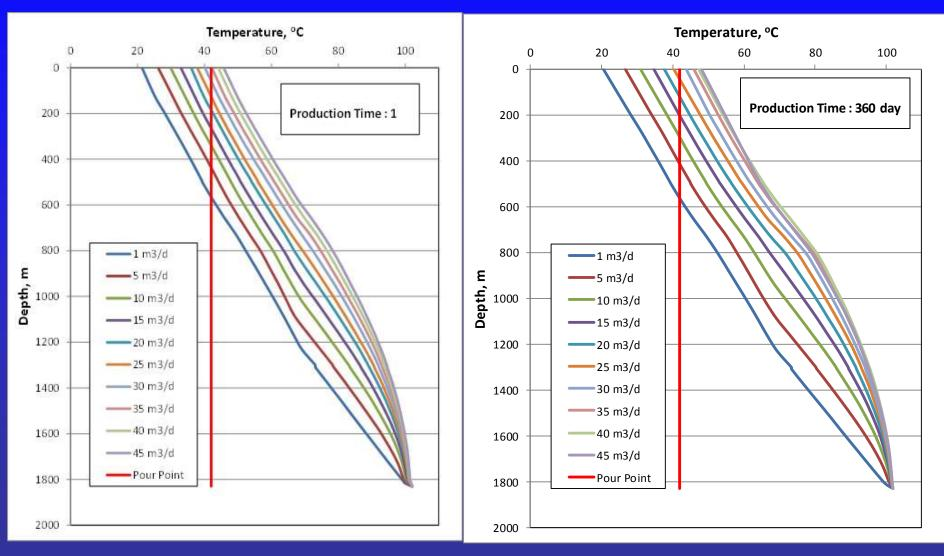
Problems

High Pour Point Crude

• Limited Reservoir Energy, Small Rates

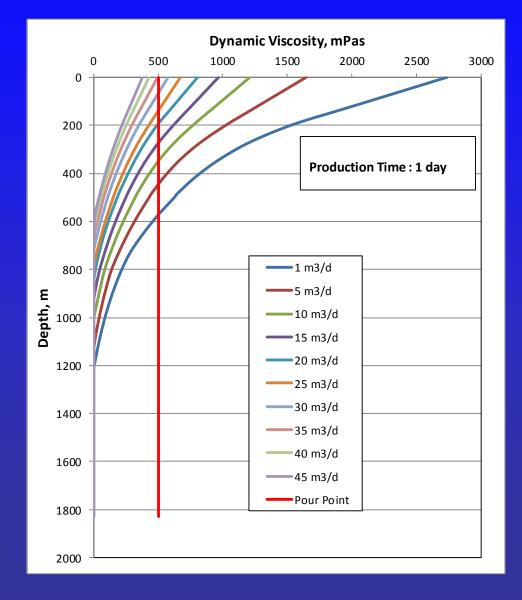
Sytem for Production Test(/Production)

Flowing Well Transient Temperature Distribution by Enthalpy Balance

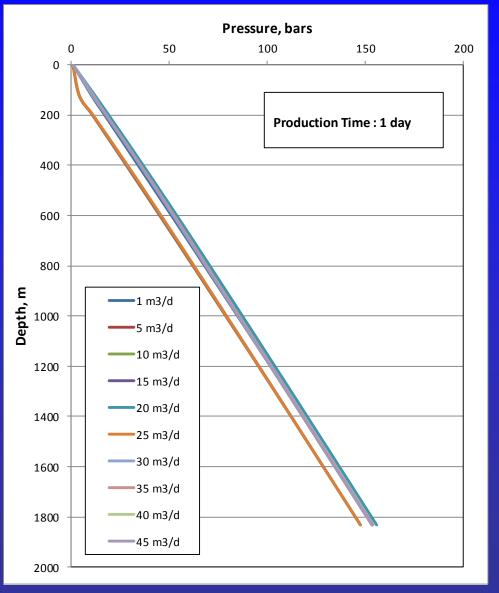


Temperature profile stabilized in short time!

Flowing Well Dynamic Viscosity vs. Depth



Flowing Well, Pressure vs. Depth



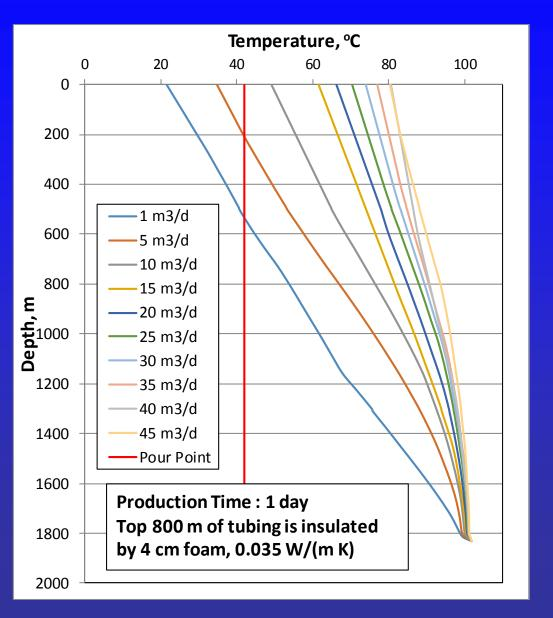
No significant difference!

Friction loss is not significant!

Main task is the fluid lifting not the friction loss due to high viscosity!

The chart does not show the effect of cooling in production breaks, neither the paraffin deposition on pipe wall! Both are serious problem!

Flowing Well, Insulated Tubing



Reduced Deposition on Pipe Wall!

Cooling Down Remain Problem in Production Breaks!

Fluid Lift Required!

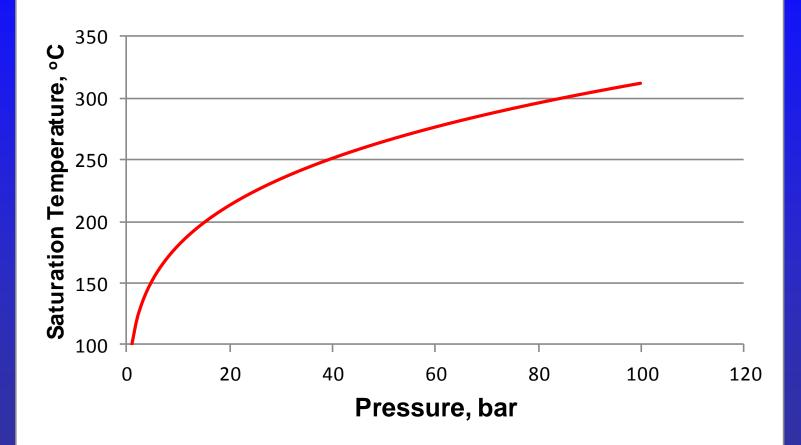
Artificial Lift Required!

Appropriate for Production Test

- Cheap enough for single well
- Easy to install
- Flexible
- Applicable for highy pour point, heawy oil
- Applicability after production test is an Advantade

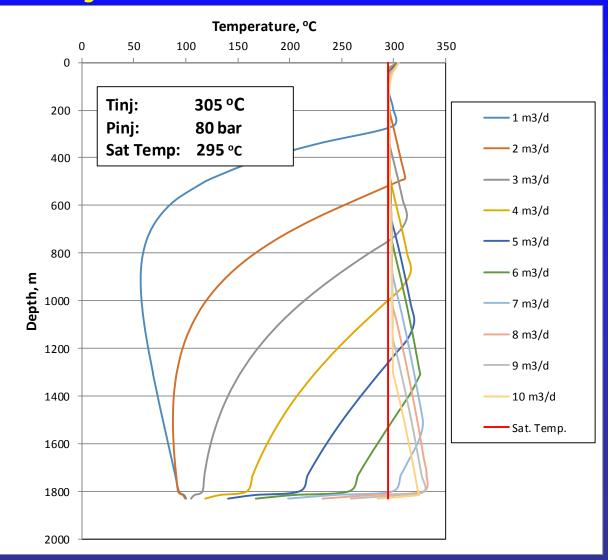
"Steam Lift"?

Steam Saturation Temperature



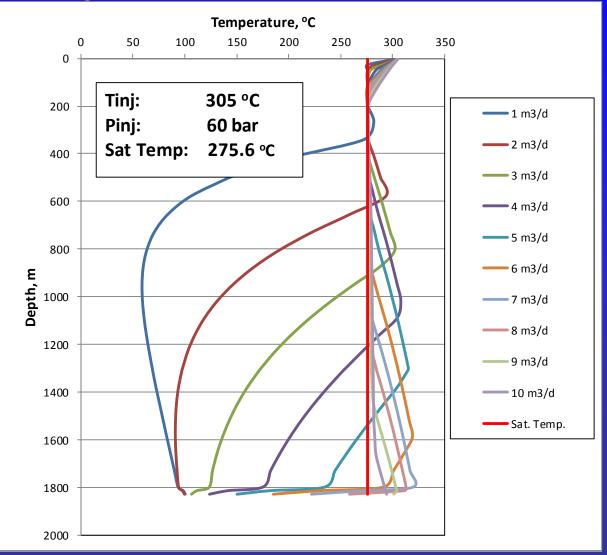
Required Minimal "gas lift pressure" - 30 bar ~ 220 °C Examined 305 °C ~ 80 bar

Temperature vs. Depth of Steam Injected into the Annulus



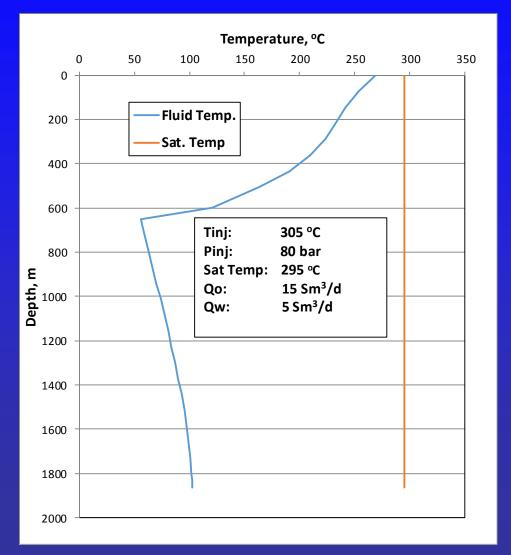
The cooling effect of tubing is neglected!

Temperature vs. Depth of Steam Injected into the Annulus



The cooling effect of tubing is neglected!

Temperature Distribution in Tubing



Steam Lift is not Possible in this case!

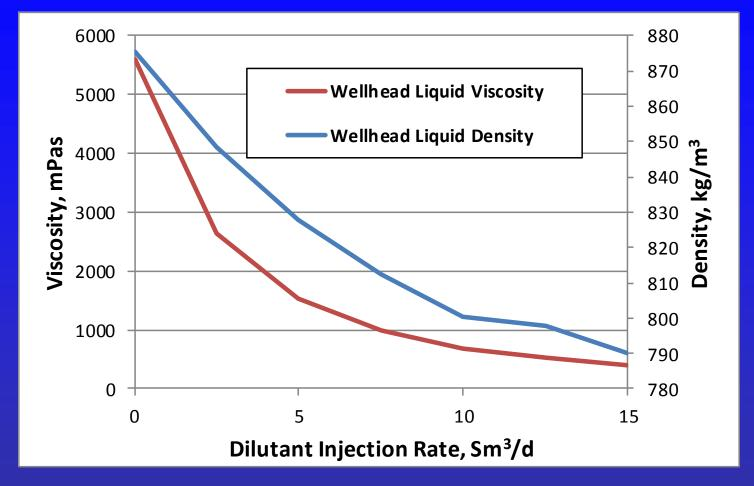
Possible:

- Small Injection Pressure,
- steam mass is greater than the produced fluid mass!

Uneconomic!

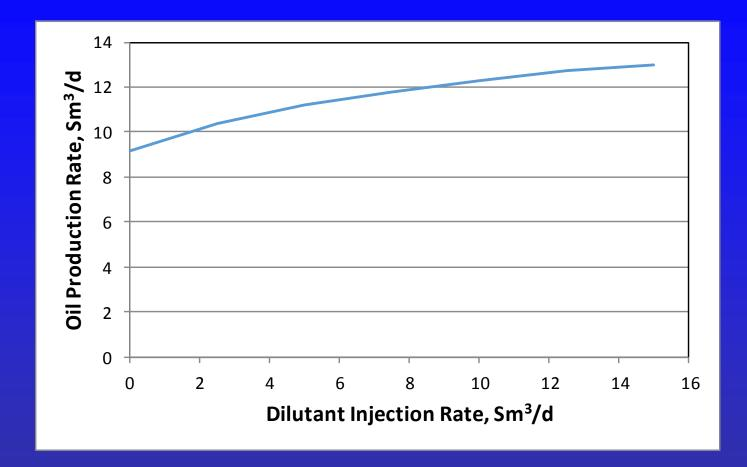
Convective Heat Transfer!

Dilutant Injection



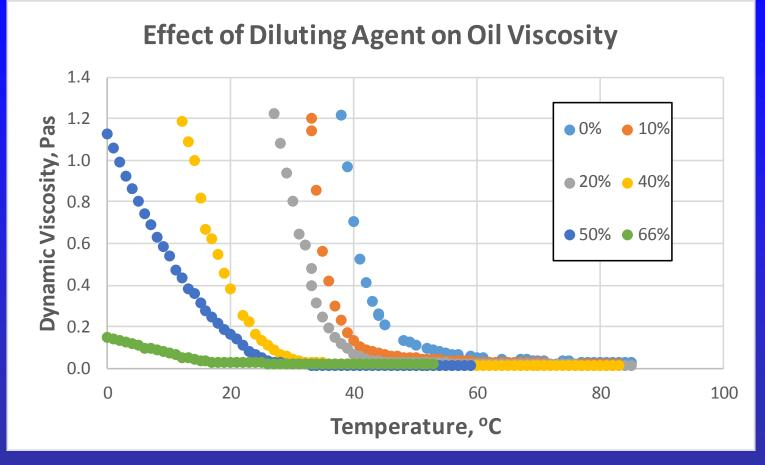
To Decrease Viscosity and Pour Point Constant Effect, Production Break Problems Eliminated

Dilutant Injection



To Decrease Viscosity and Pour Point Constant Effect, Production Break Problems Eliminated Must be combined by artificial lift!

Dilutant Injection



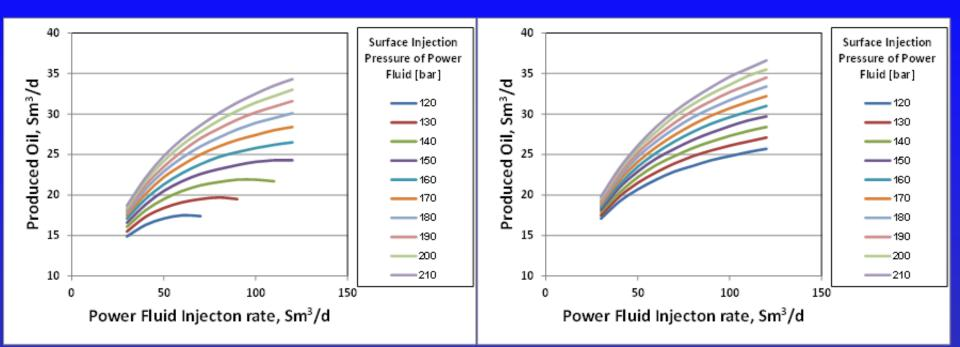
To Decrease Viscosity and Pour Point Constant Effect, Production Break Problems Eliminated

- The diluting agent can be the power fluid of the jet pump system.
- Diluting agent can be:
 - heated water, revers flow application
 - heated well fluid, revers flow application
 - heated light oil, gasoline, lower temperature; normal or revers flow application

• Using heated water and heated well fluids

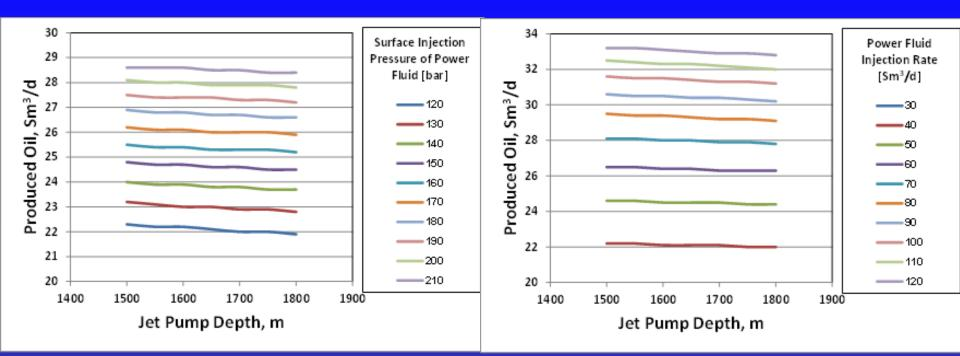
- small power fluid requirement, continuous cleaning and recirculating
- Using light oil, or gasoline
 - continuous power fluid supply is required
- Possible power fluid choice could be water with 5-10 % gasoline, bigger safety in case of production breaks.
- The surface units required for jet pumping is slightly more complicated than in case of simple diluting agent injection.

- No moving parts in the downhole pump, long production life, low repair cost
- If free-pump installation is used, the pump can be circulated to the bottom, to produce, or can be circulated to the surface for repair. No need for high cost tubing operations.



Reverse flow installation

Normal flow installation



Normal flow installation

Normal flow installation



The best fluid ratio (Produced liquid rate/Power fluid rate): 30 Sm³/day power fluid rate 210 bars surface injection pressure. Production rate < the required 30 m³/day. Suggested: 185 bar power fluid surface injection pressure, 60 Sm³/day injection rate.

Conclusions

- In case of low rates the high viscosity does not cause high friction loss
- Insulation decrease the problems due to production breaks and deposition
- Fluid lifting is the main problem
- Steam Lift is not an economic solution
- Dilitant ijection Must be combined with artificial lifting
- Jet Pump is a valuable tool for heavy oil production

Thank You for Your Attention!